Rebling Datasheet: 250 amp Top Seal Lithium Battery Terminal

The 250 amp Top Seal Terminal uses the same nickel-plated brass conductor, accepts the same rigid and flexible covers and has the same performance characteristics as Rebling's 250 amp SFT-style feed-through terminal. This terminal is intended for lithium battery OEMs which are packaging their cell packs inside molded plastic or aluminum cases that are 1 to 20 times the size of an automotive starter battery. The Top Seal Terminal enables the OEM to attach the terminal to the lithium cell pack first, place the cell pack into the battery case, place the lid onto the battery case (allowing the terminals to poke through clearance holes in the lid), attach the lid to the terminals with flat-head sheet metal screws then screw, glue or weld the battery lid to the battery case. The Top Seal Terminal reduces the amount of labor and eliminates two cables which the OEM previously used to attach the terminals. The Top Seal is intended for OEMs which are graduating from producing hundreds of batteries per year to tens or hundreds of thousands per year. The "Arc of Forgiveness" feature allows the terminal to be mis-rotated by 30 degrees and still align with the screw holes in the battery lid. It also includes an "Orientation Key" feature which high precision OEMs can use to aid in alignment.

Electrical

Current each current profile causes a max 30° C temperature rise when tested per IEC 61984

Current Profile #1	Continuous Rated Cu	rrent (CRC) ·	·	250 amps
Current Profile #2	50% CRC for 60min	+1 sec peak	+ 50% CRC for 60 min	1,500 amps
Current Profile #3	50% CRC for 60min	+ 10 sec peak	+ 50% CRC for 60 min -	1,000 amps
Current Profile #4	50% CRC for 60min	+ 30 sec peak	+ 50% CRC for 60 min	750 amps
Current Profile #5	50% CRC for 60min	+ 60 sec peak	+ 50% CRC for 60 min ·	500 amps

Voltage & Resistance

Continuous Rated Voltage	UL1977 Section 17	2,000 volts
Minimum Dielectric Withstanding Voltage	UL1977 Section 17	5,000 volts
Insulation Resistance	MIL-PRF-18148D Section 3.12.6	500 mega-ohms
Maximum Contact Resistance	MIL-STD-202H Method 307	70 micro-ohms

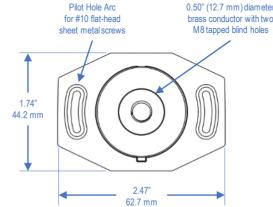
Mechanical & Environmental

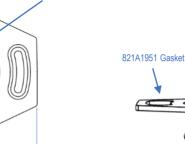
Flammability Rating:	Terminal	UL 94	V-0
	Flexible Cover and Rigid Cov	ver UL 94	V-0
Environmental Sealing:	with Optional Gasket	IEC 60529	IP68+ watertight
	without Optional Gasket	IEC 60529	IP65
Operating Temperature:	Terminal and Rigid Covers -		-40 to +125 C
	Flexible Cover		-40 to +90 C
Mechanical Shock		MIL-STD-202H Method 213 Condition A	50 Gs – 3 axes
Vibration		MIL-STD-202H Method 204 Condition A	10 Gs – 3 axes
Minimum Panel Thickne	ess Required for Mounting		0.040" (1.0 mm)
Maximum Wire Size:	Terminal only or with Flexible	e Cover	4/0 (110 mm ²)
	with Short Rigid Snap-on Co	ver	3/0 (80 mm²)
	with Long Rigid Snap-on Cov	ver	2 AWG (35 mm ²)

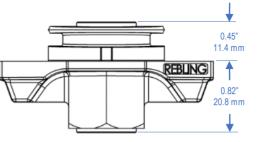
Compliance & Conformance

RoHS, REACH, CMRT/3TG	
UL and CE Conformance	

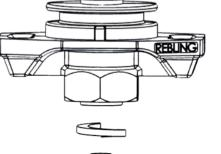
All parts listed on this datasheet are RoHS, REACH and CMRT/3TG Compliant Declarations of UL and CE Conformity can be downloaded from Rebling.com















For complete dimensions, download 3D Step files of Terminal and Accessories at Rebling.com



Rebling Datasheet: 250 amp Top Seal Lithium Battery Terminal

	P/N	Descrip
	Top250-P-B	Terminal Kit*, Brass, Nick
	Top250-P-R	Terminal Kit*, Brass, Nick
RELING	821A1951	Top Seal Gasket
Q		*Terminal * **ا

P/N	Description	Plastic Color	Weight (Grams)	Min Thick (mm)	UL 94 Rating	UL Material Yellow Card # **
ор250-Р-В	Terminal Kit*, Brass, Nickel plated	Black	75	2.0	V-0	E121562-220886
op250-P-R	Terminal Kit*, Brass, Nickel plated	Red	75	2.0	V-0	E121562-220886
821A1951	Top Seal Gasket	Black	3	1.5	V-0	E80017-250535
	*Terminal Kit = one Terminal + tw **UL Material Yellow Ca		•	•		

Rebling Datasheet: 250 amp Top Seal Lithium Battery Terminal

Mounting and Assembly

mounting and Aboombry		premi
Minimum Panel Thickness	0.040" (1.00 mm)	FIC .
Mounting Hole Pattern	See Diagrams Below	
Torque on M8 Bolts:		
Recommended	50 to 60 in-lbs (5.6-6.8 Nm)	electrical performance does not get better or worse above 50 in-lbs (5.6 Nm)
Maximum Recommended	240 in-lbs (27 Nm)	a Grade 4, M8 stainless bolt will snap at 330 in-lbs (37 Nm)
Torque on #10 flat-head sheet metal screws		
Recommended	25 in-lbs (2.8 Nm)	mechanical performance does not improve above 20 in-lbs (2.3 Nm)
Maximum Recommended	40 in-lbs (4.5 Nm)	a #10 flat-head sheet metal screw will snap at 60 in-lbs (6.8 Nm)
Maximum Crimp Lug Tongue Width:		
with Flexible Cover	1.10" (28 mm)	
with Short Rigid Snap-on Cover	0.91" (23 mm)	
with Long Rigid Snap-on Cover	0.70" (18 mm)	

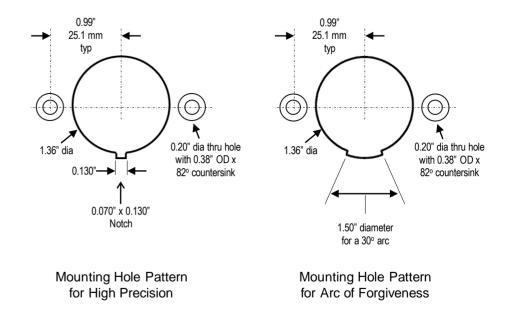




Application Notes

- 1. <u>Watertight is superior to IP68</u>: Rebling's Top Seal terminal is not only IP68, it is watertight which is superior to any IP Rating. The definitions of IP67, IP68 and IP69k per IEC 60529 state that "water may penetrate the seal but shall do no harm", a condition that is unacceptable to lithium battery designers.
- 2. <u>Interchangeability of 250 amp and 500 amp Terminals</u>: if you are uncertain whether your application needs a 250 amp or 500 amp Top Seal Terminal, not a problem; the mounting hole patterns for the 250 amp and 500 amp are identical.
- 3. Flat Head Mounting Screws:

		Recomm		g Top Seal Terminal unting Screw Types and Len	aths
Pattanuli	d Thickness			Standard #10	Undercut #10
inches	mm	# of stacked Gaskets	Screw Length inches	82° Flat-head Wood Screw	82° Flat-head Sheet Metal Screw
0.039	1.0	0	0.38	Amazon PTM.10X3/8-100	McMaster 90065A240
0.039	1.0	1	0.50	Amazon PTM.10X1/2-100	McMaster 90065A242
0.039	1.0	2	0.63	McMaster 90294A244	McMaster 98903A308
0.051	1.3	0	0.50	Amazon PTM.10X1/2-100	McMaster 90065A242
0.051	1.3	1	0.50	Amazon PTM.10X1/2-100	McMaster 90065A242
0.051	1.3	2	0.63	McMaster 90294A244	McMaster 98903A308
0.063	1.6	0	0.50	Amazon PTM.10X1/2-100	McMaster 90065A242
0.063	1.6	1	0.50	Amazon PTM.10X1/2-100	McMaster 90065A242
0.063	1.6	2	0.63	McMaster 90294A244	McMaster 98903A308
0.079	2.0	0	0.50	Amazon PTM.10X1/2-100	McMaster 90065A242
0.079	2.0	1	0.50	Amazon PTM.10X1/2-100	McMaster 90065A242
0.094	2.4	0	0.50	Amazon PTM.10X1/2-100	McMaster 90065A242
0.094	2.4	1	0.50	Amazon PTM.10X1/2-100	McMaster 90065A242
0.106	2.7	0	0.50	Amazon PTM.10X1/2-100	McMaster 90065A242
0.106	2.7	1	0.63	McMaster 90294A244	McMaster 98903A308
0.125	3.2	0	0.50	Amazon PTM.10X1/2-100	McMaster 90065A242
0.125	3.2	1	0.63	McMaster 90294A244	McMaster 98903A308
0.185	4.7	0	0.63	McMaster 90294A244	McMaster 98903A308



Rebling.com+1 215-343-2400Warrington Pennsylvania USA 18976Top250-P-x ver 20230425 pg 3 of 3

Rebling Datasheet: 500 amp Top Seal Lithium Battery Terminal

The 500 amp Top Seal Terminal uses the same nickel-plated brass conductor, accepts the same rigid and flexible covers and has the same performance characteristics as Rebling's 500 amp MFT-style feed-through terminal. This terminal is intended for lithium battery OEMs which are packaging their cell packs inside molded plastic or aluminum cases that are 1 to 20 times the size of an automotive starter battery. The Top Seal Terminal enables the OEM to attach the terminal to the lithium cell pack first, place the cell pack into the battery case, place the lid onto the battery case (allowing the terminals to poke through clearance holes in the lid), attach the lid to the terminals with flat-head sheet metal screws then screw, glue or weld the battery lid to the battery case. The Top Seal Terminal reduces the amount of labor and eliminates two cables which the OEM previously used to attach the terminals. The Top Seal is intended for OEMs which are graduating from producing hundreds of batteries per year to tens or hundreds of thousands per year. The "Arc of Forgiveness" feature allows the terminal to be mis-rotated by 30 degrees and still align with the screw holes in the battery lid. It also includes an "Orientation Key" feature which high precision OEMs can use to aid in alignment.



Electrical

Current each current profile causes a max 30° C temperature rise when tested per IEC 61984

Current Profile #1	Continuous Rated Cu	rrent (CRC)		500 amps
Current Profile #2	50% CRC for 60min	+1 sec peak	+ 50% CRC for 60 min	3,000 amps
Current Profile #3	50% CRC for 60min	+ 10 sec peak	+ 50% CRC for 60 min	2,000 amps
Current Profile #4	50% CRC for 60min	+ 30 sec peak	+ 50% CRC for 60 min	1,250 amps
Current Profile #5	50% CRC for 60min	+ 60 sec peak	+ 50% CRC for 60 min	1,000 amps

Voltage & Resistance

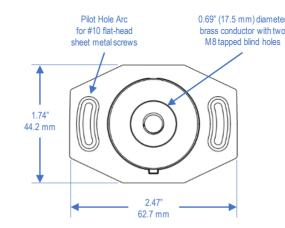
Continuous Rated Voltage	UL1977 Section 17	2,000 volts
Minimum Dielectric Withstanding Voltage	UL1977 Section 17	5,000 volts
Insulation Resistance	MIL-PRF-18148D Section 3.12.6	500 mega-ohms
Maximum Contact Resistance	MIL-STD-202H Method 307	70 micro-ohms

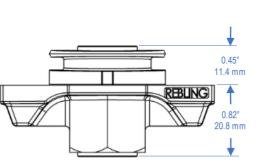
Mechanical & Environmental

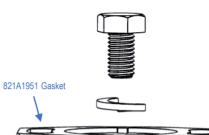
Flammability Rating:	Terminal	UL 94	V-0
	Flexible Cover and Rigid Cov	er UL 94	V-0
Environmental Sealing:	with Optional Gasket	IEC 60529	IP68+ watertight
-	without Optional Gasket	IEC 60529	IP65
Operating Temperature:	Terminal and Rigid Covers -		-40 to +125 C
	Flexible Cover		-40 to +90 C
Mechanical Shock		MIL-STD-202H Method 213 Condition A	50 Gs – 3 axes
Vibration		MIL-STD-202H Method 204 Condition A	10 Gs – 3 axes
Minimum Panel Thickne	ess Required for Mounting		0.025" (0.64 mm)
Maximum Wire Size:	Terminal only		450 MCM (230 mm ²)
	with Flexible Cover		4/0 (110 mm ²)
	with Short Rigid Snap-on Cov	<i>r</i> er	3/0 (80 mm ²)
	with Long Rigid Snap-on Cov	er	2 AWG (35 mm ²)

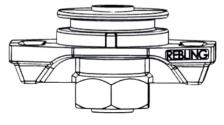
Compliance & Conformance

RoHS, REACH, CMRT/3TG UL and CE Conformance All parts listed on this datasheet are RoHS, REACH and CMRT/3TG Compliant Declarations of UL and CE Conformity can be downloaded from Rebling.com













For complete dimensions, download 3D Step files of Terminal and Accessories at Rebling.com

Rebling Datasheet: 500 amp Top Seal Lithium Battery Terminal

Q

	P/N	Description	Plastic Color	Weight (Grams)	Min Thick (mm)	UL 94 Rating	UL Material Yellow Card # **
Т	Гор500-Р-В	Terminal Kit*, Brass, Nickel plated	Black	107	2.0	V-0	E121562-220886
Т	op500-P-R	Terminal Kit*, Brass, Nickel plated	Red	107	2.0	V-0	E121562-220886
	821A1951	Top Seal Gasket	Black	3	1.5	V-0	E80017-250535

Rebling Datasheet: 500 amp Top Seal Lithium Battery Terminal

Mounting and Assembly

		preim
Minimum Panel Thickness	0.040" (1.00 mm)	
Mounting Hole Pattern	See Diagrams Below	
Torque on M8 Bolts:		
Recommended	50 to 60 in-lbs (5.6-6.8 Nm)	electrical performance does not get better or worse above 50 in-lbs (5.6 Nm)
Maximum Recommended	240 in-lbs (27 Nm)	a Grade 4, M8 stainless bolt will snap at 330 in-lbs (37 Nm)
Torque on #10 flat-head sheet metal screws		
Recommended	25 in-lbs (2.8 Nm)	mechanical performance does not improve above 20 in-lbs (2.3 Nm)
Maximum Recommended	40 in-lbs (4.5 Nm)	a #10 flat-head sheet metal screw will snap at 60 in-lbs (6.8 Nm)
Maximum Crimp Lug Tongue Width:		
with Flexible Cover	1.10" (28 mm)	
with Short Rigid Snap-on Cover	0.91" (23 mm)	
with Long Rigid Snap-on Cover	0.70" (18 mm)	

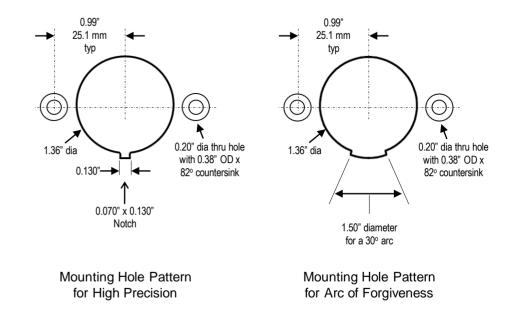




Application Notes

- 1. <u>Watertight is superior to IP68</u>: Rebling's Top Seal terminal is not only IP68, it is watertight which is superior to any IP Rating. The definitions of IP67, IP68 and IP69k per IEC 60529 state that "water may penetrate the seal but shall do no harm", a condition that is unacceptable to lithium battery designers.
- 2. <u>Interchangeability of 250 amp and 500 amp Terminals</u>: if you are uncertain whether your application needs a 250 amp or 500 amp Top Seal Terminal, not a problem; the mounting hole patterns for the 250 amp and 500 amp are identical.
- 3. Flat Head Mounting Screws:

Rebling Top Seal Terminal Recommended Mounting Screw Types and Lengths						
Battery Lic	d Thickness	# of stacked Gaskets	Screw Length inches	Standard #10 82º Flat-head Wood Screw	Undercut #10 82º Flat-head Sheet Metal Screw	
0.039	1.0	0	0.38	Amazon PTM.10X3/8-100	McMaster 90065A240	
0.039	1.0	1	0.50	Amazon PTM.10X1/2-100	McMaster 90065A242	
0.039	1.0	2	0.63	McMaster 90294A244	McMaster 98903A308	
0.051	1.3	0	0.50	Amazon PTM.10X1/2-100	McMaster 90065A242	
0.051	1.3	1	0.50	Amazon PTM.10X1/2-100	McMaster 90065A242	
0.051	1.3	2	0.63	McMaster 90294A244	McMaster 98903A308	
0.063	1.6	0	0.50	Amazon PTM.10X1/2-100	McMaster 90065A242	
0.063	1.6	1	0.50	Amazon PTM.10X1/2-100	McMaster 90065A242	
0.063	1.6	2	0.63	McMaster 90294A244	McMaster 98903A308	
0.079	2.0	0	0.50	Amazon PTM.10X1/2-100	McMaster 90065A242	
0.079	2.0	1	0.50	Amazon PTM.10X1/2-100	McMaster 90065A242	
0.094	2.4	0	0.50	Amazon PTM.10X1/2-100	McMaster 90065A242	
0.094	2.4	1	0.50	Amazon PTM.10X1/2-100	McMaster 90065A242	
0.106	2.7	0	0.50	Amazon PTM.10X1/2-100	McMaster 90065A242	
0.106	2.7	1	0.63	McMaster 90294A244	McMaster 98903A308	
0.125	3.2	0	0.50	Amazon PTM.10X1/2-100	McMaster 90065A242	
0.125	3.2	1	0.63	McMaster 90294A244	McMaster 98903A308	
0.185	4.7	0	0.63	McMaster 90294A244	McMaster 98903A308	



Rebling.com+1 215-343-2400Warrington Pennsylvania USA 18976Top500-P-x ver 20230425 pg 3 of 3